# **Recent trends in sustainable supply chain optimization**

Panagiotis Karakostas and Angelo Sifaleras

**Abstract** Supply chain sustainability refers to the optimal balance between economic, environmental, and societal criteria during decision-making processes. This chapter presents a comprehensive review of recent research contributions on sustainable supply chain optimization. The selected articles have been classified according to several criteria. More specifically, an initial classification has been performed based on the sustainability concerns taken under consideration in each study. Next, a classification has been provided based on decision levels, and finally, the reviewed works have been categorized according to the available solution methods. The chapter is closing with some main insights and suggestions for future research.

# **1** Introduction

Sustainable logistics activities are characterized by the coordinated efforts to efficiently incorporate socio-environmental concerns into traditional cost-efficient supply chain management approaches (26). Thus, the efficient decision-making for sustainable logistic networks is linked to the simultaneous optimization of economic (e.g., overall operational cost), environmental (e.g., energy consumption and  $CO_2$  emissions) and societal (e.g., drivers' salaries and working hours) criteria (35).

Decision-making in logistics processes constitutes a complex managerial task, which requires the development and utilization of advanced mathematical models and computational methods (53; 63). Optimization computational methods are typically divided into three classes. The first class includes exact optimization meth-

Panagiotis Karakostas

Department of Applied Informatics, School of Information Sciences, University of Macedonia, 156 Egnatia Str., Thessaloniki 54636, Greece, e-mail: pankarakostas@uom.edu.gr

Angelo Sifaleras

Department of Applied Informatics, School of Information Sciences, University of Macedonia, 156 Egnatia Str., Thessaloniki 54636, Greece e-mail: sifalera@uom.gr

ods, that mathematically guarantee the optimality of the obtained solution. The second class refers to approximate optimization methods that are based on decomposition and relaxation techniques. The approximate optimization methods cannot guarantee the optimality of a produced solution, but they provide guarantees about its quality. The last class includes heuristic/metaheuristic optimization methods, that cannot guarantee either optimality or quality of the obtained solution. Despite heuristic/metaheuristic solution methods are not characterized by the mathematical validity of exact and approximate methods, they remain a powerful computational tool for tackling large-scale NP-hard logistics optimization problems (65).

However, selecting the proper solution method depends on the complexity of the problem under consideration. The complexity of a problem is proportional to the types of decisions that they should be addressed. Decisions are divided into strategic, tactical, and operational levels, according to their impact on the system (i.e., the supply chain). Barbosa-Póvoa et al. (2018) identified the main research gaps in the domain of sustainable supply chain management, that need to be addressed. More specifically, the authors mentioned the necessity of considering integrated supply chain design and planning frameworks, by incorporating simultaneously decisions of different levels (9).

Towards this goal, this chapter attempts to provide a comprehensive overview of recent research contributions on the optimization of sustainable logistics, by focusing on key elements such as sustainability concerns, decision levels, and optimization methods. The remainder of the present work is structured as follows. Section 2 provides the methodology followed to conduct the literature review. Section 3 presents the results of the conducted analysis, while Section 4 summarizes the findings and provides key future research directions.

## 2 Methodology

This section focuses on the design of a systematic literature review. To achieve that, a five-step methodology was applied. More specifically, these five steps are summarized as follows:

- **Step 1**: Identification of research gaps.
- Step 2: Formulation of research questions.
- Step 3: Locating studies.
- Step 4: Screening & selection.
- Step 5: Analysis of the literature.

#### 2.1 Identification of research gap

The first step of the methodology includes the investigation of the most recent surveys on the optimization of sustainable logistics, to identify the potential research gaps. In this initial step of our methodology, the following four recent surveys, related to the topic under consideration were found.

- A survey on assessment and optimization of sustainable forest wood supply chains, conducted by Santos et al. (2019) (61).
- A survey on optimization methods for biomass supply chains, conducted by Sun and Fan (2020) (64).
- A survey on multi-objective optimization for sustainable supply chains, conducted by Jayarathna et al. (2021) (31).
- A survey on metaheuristic solution methods for sustainable supply chains, conducted by Faramarzi-Oghani et al. (2022) (16).

The first two surveys are industry-oriented, as they limited the reviewed material on research contributions focusing on the forest and biomass industry, respectively. Moreover, the review period was set between 1995-2017 for the first survey, and between 2009-2019 for the latter. The remaining two research surveys also limited their reviewed material, since they were focused on research contributions that utilized specific optimization methodological categories. More specifically, the authors of the third survey limited their investigation to research works utilizing multi-objective optimization approaches, while the authors of the fourth survey focused on research works that addressed metaheuristic only solution methods. Furthermore, both of the last two surveys covered the literature up to 2020.

To this end, the present work is differentiated from other previous surveys, as it is not strictly focused on specific industries, models, or solution methods.

## 2.2 Formulation of research questions

To address a comprehensive literature review of recent research contributions on sustainable logistics optimization, the following research questions were developed.

- 1. What types and indicators of sustainability concerns are addressed in logistics optimization problems?
- 2. What types of decision levels and which of them are considered in sustainable logistics optimization problems?
- 3. What types of optimization methods are developed to solve sustainable logistics optimization problems?

### 2.3 Locating studies

The search for relative literature was performed in the Scopus database which is considered the largest database of peer-reviewed literature. An advanced search using boolean operators was employed. The search keywords that were used are ("sustainable" AND ( "logistics" OR "supply chain") AND "optimization"). It was

observed that, the application of search terms in the abstract and keyword sections could potentially lead to irrelevant results. Thus, the search terms were limited to the title section. The search period was set between 2018-2022 (up to 3/2022). In addition, the search was focused on scientific journal articles written in English language.

## 2.4 Screening & selection

The application of the previously mentioned filters led to 68 papers. To determine which of these results is relevant to the topic under consideration, two exclusion criteria were additionally developed.

- Research contributions focused on the assessment of sustainability indicators in supply chain activities, without an optimization perspective, were excluded from the present review.
- Research contributions focused on the consideration of only one pillar of sustainability concerns, rather than a combination of them, were excluded from this review.

## 2.5 Analysis of the literature

The analysis of the literature is mainly focused on the extraction of the required information from each selected research paper to answer the stated research questions. However, additional problem features were also recorded in this step. The findings of this analysis were summarized in a tabular representation and are provided in the following section.

# **3** Results

This section provides the results of the analysis conducted on the selected research contributions. Figure 1 provides an illustration of the taxonomic framework used for the analysis and classification of the literature on the optimization of Sustainable Supply Chains (SSC).

According to this framework and the key research questions of the present study, an overview of the literature is provided in Table 1. The first column refers to each research contribution included in the review. The next three columns focus on the three pillars of sustainability. More specifically, the second column, *ESC* (Economic Sustainability Concerns), includes binary values to represent the consideration or not of economic sustainability indicators in the study of each contribution. Similarly

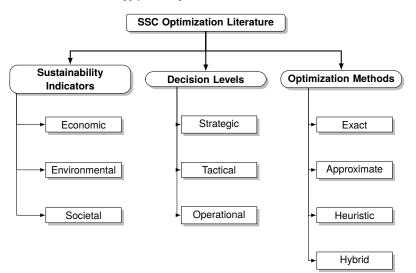


Fig. 1: Taxonomy of the literature

to the second column, the third and fourth one focus on the consideration of environmental (EnvSC) and societal (SoSC) concerns, respectively. The next three columns refer to the different decision levels addressed in each study. Headings SDL, TDL, and ODL refer to Strategic, Tactical and Operational Decision Levels, respectively. Binary values are also used in these columns to denote the consideration of each decision level in each research work. The next column provides information according to the objective function of the optimization problem addressed in each work. Thus, its potential values are Single, Bi, or Multiple. The column "Periods" records the number of time periods considered in each research contribution. Its possible values are S for single time period problems, or M in the case of multi-period optimization problems. The next column focuses on the type of the proposed solution method in each work. This column may include the values E for exact solution methods, A for approximation methods, H for heuristic solution approaches, Hy for hybrid solution techniques, and M when two or more types of solution methods were proposed in each scientific work, but not in a hybrid fashion. The next column provides the industrial domain on which each contribution relies on. Similarly, the next column summarizes the type of fleet utilized in each work. In each problem, the fleet can be homogeneous (Ho), heterogeneous He or mixed (M). Finally, the last column provides binary values to indicate whether any work considered the factor of time in its investigated problems or not. To clarify, the values NS and NC correspond to the absence of any direct statement or consideration of a feature in a particular study, respectively.

Despite all the surveyed papers focused on the design and optimization of sustainable logistics processes, only 50% of them simultaneously incorporate economic, environmental, and societal concerns in their decisions. Therefore, the reviewed

							Objectives					TiC
(56)	1	0	1	1	1	1	М	М	Hy	Medical	He	1
(3)	1	1	0	1	1	1	М	Μ	E	Manufacturing	Но	0
(19)	1	1	1	1	0	1	М	S	E	Manufacturing	He	0
(27)	1	1	1	1	1	1	Μ	S	Е	Manufacturing	He	0
(24)	1	1	1	1	0	1	S	S	Е	Manufacturing	He	0
(6)	1	1	0	1	0	1	В	S	Μ	Manufacturing	Но	0
(68)	1	1	0	1	1	0	М	S	Hy	Oil Transportation	He	0
(42)	1	1	1	1	1	0	S	S	E	Medical	NS	0
(25)	1	1	1	1	1	0	М	S	Е	Manufacturing	NS	0
(13)	1	1	1	1	1	0	М	S	Α	Manufacturing	NS	0
(2)	1	1	0	0	1	0	М	S	Е	Manufacturing	NS	0
(46)	1	1	0	0	1	0	М	М	Μ	Manufacturing	NS	0
(50)	1	1	1	1	1	1	М	М	М	Energy	NS	0
(58)	1	1	0	1	1	1	В	М	Н	Manufacturing	Но	0
(7)	1	1	1	1	1	1	М	М	Н	Manufacturing	He	0
(59)	1	1	1	1	1	1	М	М	А	Petrochemical	NS	0
(8)	1	1	1	1	1	0	М	М	М	Forest Industry	NS	0
(28)	1	1	1	1	1	1	М	М	Е	Forest Industry	He	0
(22)	1	1	0	1	1	1	М	М	Μ	Dairy	He	1
(48)	1	1	1	1	1	1	М	М	Е	Logistics	Но	0
(43)	1	1	1	1	0	1	М	М	М	Manufacturing	NS	0
(1)	1	1	1	1	1	1	М	М	Е	Biofuel	He	0
(17)	1	1	0	1	0	1	М	S	М	Manufacturing	He	0
(36)	1	1	0	1	0	1	S	S	Е	Manufacturing	NS	0
(44)	1	1	1	1	1	0	М	М	М	Automotive	NS	0
(4)	1	1	0	1	1	1	В	М	М	Food	NS	0
(15)	1	1	1	1	1	1	М	М	Е	Biomass	NS	1
(55)	1	1	0	0	1	1	S	S	Е	Manufacturing	NS	0
(60)	1	1	1	1	1	1	М	S	Е	Manufacturing	Но	0
(20)	1	1	1	1	1	0	М	М	Н	Biofuel	NS	0
(71)	1	1	0	0	1	1	М	М	Е	Natural Gas	NS	0
(67)	1	1	0	1	1	1	S	М	М	Manufacturing	NS	0
(39)	1	1	0	0	1	1	S	S	Е	Biofuel	NS	0
(49)	1	1	1	1	1	1	М	S	Е	Tanker	He	0
(23)	1	1	1	1	1	0	М	М	Е	Biomass	NS	0
(51)	1	1	0	1	1	1	М	М	Н	Manufacturing	NS	1
(40)	1	1	1	1	0	0	В	NS	Н	Construction	NC	1
(37)	1	1	0	1	1	Õ	S	S	Н	Mining	NS	0
(12)	1	1	1	0	1	1	M	M	Н	Motor	NS	1
(30)	1	1	0	0	1	1	B	S	E	Biofuel	NS	0
(70)	1	1	0	1	1	0	B	S	E	Retail	NS	0
(70)	1	1	1	1	1	1	M	M	E	Manufacturing	He	1

Table 1: Overview of the literature

(23)	1	1	1	1	1	0	11/1	111	Ľ	Diomass	110	0
(51)	1	1	0	1	1	1	Μ	Μ	Н	Manufacturing	NS	1
(40)	1	1	1	1	0	0	В	NS	Н	Construction	NC	1
(37)	1	1	0	1	1	0	S	S	Н	Mining	NS	0
(12)	1	1	1	0	1	1	Μ	Μ	Н	Motor	NS	1
(30)	1	1	0	0	1	1	В	S	E	Biofuel	NS	0
(70)	1	1	0	1	1	0	В	S	Е	Retail	NS	0
(57)	1	1	1	1	1	1	Μ	Μ	Е	Manufacturing	He	1
(45)	1	1	0	1	1	1	В	Μ	Н	Manufacturing	NS	1
(14)	1	1	1	1	1	1	Μ	S	Н	Biofuel	NS	1
(41)	1	1	0	0	1	1	Μ	Μ	Н	Manufacturing	NS	1
(47)	1	0	1	1	1	1	Μ	Μ	E	Medical	NS	1
(32)	1	1	0	1	1	0	Μ	NS	Н	Construction	NC	1
(54)	1	1	1	1	1	1	Μ	Μ	E	Biofuel	Но	0
(62)	1	1	0	1	1	0	Μ	Μ	E	Manufacturing	NS	0
(52)	1	1	1	1	1	0	Μ	Μ	Н	Manufacturing	NS	0
(5)	1	1	0	1	1	0	Μ	Μ	E	Biofuel	He	0
(18)	1	1	0	1	1	0	Μ	Μ	Е	GAS	NS	0
(21)	1	1	0	1	1	1	S	Μ	Н	Manufacturing	He	0
(29)	1	1	0	1	1	1	В	Μ	Н	Waste Collection	He	0
(38)	1	1	1	1	0	1	Μ	S	Н	City Logistics	He	1
(72)	1	1	1	1	1	1	Μ	Μ	Н	Manufacturing	NS	1
(69)	1	1	0	1	0	0	S	S	Н	Urban Logistics	NS	1
(10)	1	1	1	1	1	1	Μ	Μ	Е	Manufacturing	NS	1
(11)	1	1	1	1	1	0	Μ	S	E	E-Commerce	NS	0
(66)	1	1	0	1	1	1	Μ	Μ	NS	Manufacturing	He	1

contributions can be divided into two groups. The first group contains research contributions with an integrated sustainability approach, while the second group includes papers that combine economic criteria mainly with environmental concerns. Depending on the decision levels, most of the reviewed studies have been observed to address strategic, tactical, and operational decisions, while the next most common decision level synthesis is the strategic-tactical. Focusing on the proposed solution methods, almost 48% of the studies used exact optimization methods. Also, heuristic solution techniques constitute a highly utilized optimization method.

#### 3.1 Sustainability concerns

This section presents the most common sustainability indicators utilized by the authors of the research contributions included in this survey, to address sustainability. Initially, an overview of these indicators is illustrated in the diagram of Figure 2. Figure 3 provides the distribution of publications for each type and element of sustainability indicators based on the reviewed papers. Finally, a classification of the reviewed articles is performed, based on their consideration of sustainability indicators.

Figure 3 illustrates what it has already been observed in the previous section, based on the literature review. Herein, it is critical to proceed to a classification of the reviewed research contributions based on the sustainability concerns which were addressed in each one. To clarify, a classification based on the types of sustainability is initially presented, and it is followed by a literature classification based on the particular indicators of sustainability.

#### Classification of the literature based on the types of sustainability:

- Economic, Environmental & Societal Sustainability: (19), (27), (24), (42), (25), (13), (50), (7), (59), (8), (28), (48), (43), (1), (44), (15), (60), (20), (49), (23), (40), (12), (57), (14), (54), (52), (38), (72), (10), (11)
- Economic-Environmental Sustainability: (3), (6), (68), (2), (46), (58), (22), (17), (36), (4), (55), (71), (67), (39), (51), (37), (30), (70), (45), (41), (32), (62), (5), (18), (21), (29), (69), (66)
- Economic-Societal Sustainability: (56), (47)

### Classification of the literature based on the particular indicators of sustainability:

- Economic Sustainability Indicators:
  - *Transportation.* This indicator focuses on the supply chain network connections' costs, regrading the flow of materials and products. Transportation costs should be minimized. A list of the research contributions considered this indicator includes: (56), (3), (27), (24), (25), (13), (46), (50), (7), (59), (8), (28), (22), (48), (43), (1), (17), (36), (44), (4), (60), (20), (71), (67), (39), (49), (12),

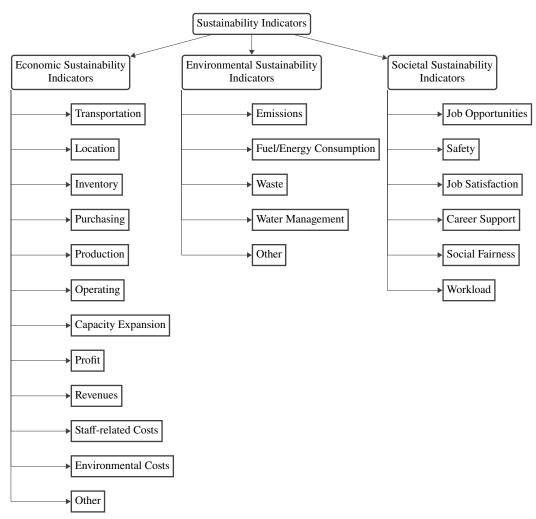


Fig. 2: Sustainability indicators in the reviewed literature

(30), (70), (57), (45), (14), (41), (47), (54), (52), (5), (21), (72), (10), (11), (66).

- *Location.* This economic indicator focuses on the costs generated by the location/opening of supply chain network facilities. Location costs should be minimized. The research contributions that considered this indicator are: (3), (24), (25), (13), (50), (7), (59), (22), (43), (1), (17), (36), (44), (15), (60), (20), (67), (49), (23), (51), (70), (57), (45), (14), (47), (54), (52), (21), (29), (72), (69), (10), (11), (66).
- *Inventory.* Inventory-related costs such as holding costs, backorder costs, and stock maintenance costs constitute economic sustainability indicators. Deci-

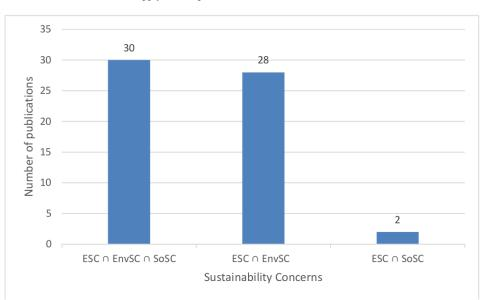


Fig. 3: Distribution of publications based on the sustainability indicators

sion makers should develop supply chain schedules that can minimize these costs. The research works that incorporate these types of economic sustainability indicators in their studies are: (3), (27), (68), (42), (25), (13), (2), (46), (50), (58), (59), (8), (28), (22), (48), (1), (4), (55), (67), (37), (12), (30), (57), (45), (41), (47), (54), (62), (72), (10), (66).

- *Purchasing.* Purchasing materials or equipment from suppliers is crucial in supply chains and generates significant costs, that should be minimized. The contributions that considered this indicator are: (3), (27), (24), (68), (42), (25), (13), (50), (58), (59), (8), (28), (22), (48), (1), (4), (15), (55), (60), (71), (67), (39), (23), (51), (12), (30), (45), (14), (21), (72).
- *Production.* Production-related costs consist of setup costs, manufacturing of product components or end products, and repair, reprocessing or disposal costs. Production costs should be minimized. A list of the research contributions that considered such indicators includes: (56), (27), (24), (25), (13), (50), (58), (7), (59), (28), (1), (17), (4), (15), (55), (60), (20), (71), (67), (39), (51), (30), (57), (14), (41), (62), (52), (5).
- *Operating.* Operating or operational costs are related to short-term logistic activities, that can significantly contribute to the overall supply chain system cost. Thus, the objective scope for these cost components is their minimization. Some of the reviewed works refer to such economic criteria: (3), (22), (48), (71), (49), (23), (47), (10).
- Capacity Expansion. Capacity development is a critical strategic decision characterized by increased resources requirements and structural changes in

the supply chain network. Thus, it is linked to high costs, that should be minimized by proper scheduling. However, limited research attention has been given to the sustainable optimization of the supply chain. In this review, only the following five contributions considered this economic indicator: (50), (1), (44), (71), (54).

- *Profit.* Improving profitability is a key strategic objective of every economic organization. Profits constitute the difference between the total revenues of a supply chain system and the total cost of the system. The objective goal of decision-makers according to profit is its maximization. Five of the reviewed research works considered the profitability of their supply chain systems: (19), (6), (2), (8), (22).
- *Revenues.* Revenues are the economic income of a company, generated by the sales achieved. Similarly to the criterion of profit, revenues should be maximized. The following eleven contributions took this economic indicator under consideration: (3), (50), (22), (1), (4), (55), (71), (49), (23), (12), (14).
- Staff-related Costs. Staff-related costs contain wages, costs of creating new jobs, and penalty costs for working accidents and overtime. These costs should be minimized. Only four works considered this economic indicator: (27), (24), (44), (57).
- Environmental-related Costs. Supply chain activities are linked to high environmental-related costs, such as fuel consumption costs, taxation over pollutants emissions, and recycling activities costs. Decision-makers should develop supply chain plans to minimize these economic indicators. Research contributions that considered such indicators are: (46), (22), (48), (36), (4), (55), (71), (40), (37), (57), (32), (62), (21), (29), (38), (72), (69).
- Other: Other economic indicators taken under consideration in the reviewed works are technical service fees, insurance fees, routing costs, and project-related costs (e.g., contractors' costs, infrastructure investments). The research contributions that considered such indicators are: (15), (67), (40), (37), (57), (32), (38).

#### • Environmental Sustainability Indicators:

- *Emissions.* Supply chain activities are linked to high emitted pollutants (34). Therefore, greenhouse gas emissions, such as *CO*<sub>2</sub> emissions, constitute significant indicators of environmental sustainability. The main scope of decision-makers is the minimization of those emissions. Herein, the research contributions that considered such sustainability indicators are: (3), (19), (27), (24), (6), (68), (42), (25), (13), (46), (58), (59), (8), (28), (22), (48), (43), (1), (36), (44), (4), (15), (60), (20), (71), (49), (51), (40), (37), (12), (30), (70), (45), (14), (41), (32), (54), (62), (5), (18), (29), (38), (72), (69), (10).
- Fuel/energy consumption. Key logistic activities such as sourcing, production, and delivery have increased energy requirements. The main objective in such problem cases is the minimization of the consumed energy or the maximization of renewable energy sources in an effort to reduce hazardous pollutants. Several research contributions included in the present review in-

corporated this indicator in their studies: (27), (68), (42), (59), (48), (43), (1), (17), (44), (71), (51), (14), (62).

- Waste. A key environmental indicator of sustainability is the effective waste management. The proper management of waste focuses on activities which eliminate waste mainly through recycling and reprocessing schedules. Five of the reviewed papers addressed related to waste management decisions in their studies: (2), (7), (59), (1), (14).
- Water management. Supply chain activities may require water consumption, or can generate hazardous waste which can potentially lead to significant impacts on water quality. In both cases, it is necessary for the decision-makers to produce schedules that eliminate such risks. The following research contributions took water management decisions under consideration: (59), (1), (17), (39), (23), (14).
- Other. According to the reviewed papers, some additional environmental indicators of sustainability have been recorded, such as deforestation and consideration of protected areas. These works are: (59), (39), (23).

#### • Societal Sustainability Indicators:

- Job opportunities. According to the social dimension of sustainability, the creation of jobs in a specific region constitutes the most common indicator of social sustainability. In this direction, the efforts focus either on the maximization of the new jobs or on the minimization of unemployment. The following works considered such decisions in their studies: (19), (24), (68), (42), (13), (50), (7), (59), (8), (28), (43), (1), (15), (60), (49), (54), (52), (72), (10), (11).
- Safety. Employee safety is primarily addressed by eliminating work accidents or lost workdays due to accidents. The research works that considered such indicators are: (27), (13), (7), (59), (48), (1), (49), (57), (72), (11).
- Job satisfaction. Another interesting indicator of social sustainability is the level of job satisfaction. The objective in such cases is to maximize job satisfaction of employees. Three research contributions considered this indicator in their studies: (13), (59), (1).
- *Career support.* The leadership of a company should focus on addressing career development activities for its employees. Activities such as career counseling and training constitute significant indicators of social sustainability. The optimization of such criteria is linked to the maximization of these activities. The following research works took such decisions under consideration in their studied supply chains: (27), (59), (57), (72).
- Social fairness. Social fairness is related to activities that eliminate types of discrimination, promote equity, and ensure transparency. Social fairness was considered as a societal indicator only by two research contributions: (56), (59).
- Workload. Workload was considered only by one work in order to address societal sustainability (25).

#### **3.2 Decision levels**

Supply chain decisions are classified as strategic, tactical, or operational based on the planning horizon and their impact on the entire system (33). Recent studies have addressed the potential benefits of integrating different decision levels (73; 34). Figure 4 illustrates the distribution of the reviewed papers based on the decision levels that they tackled.

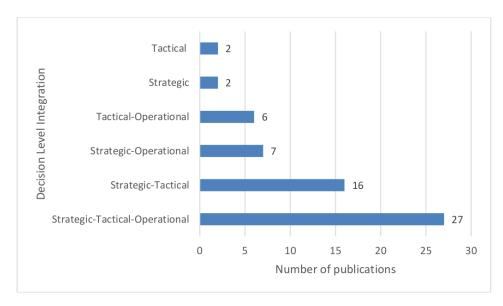


Fig. 4: Distribution of publications based on decision levels

It is clear that, the majority of the reviewed studies focused on the integration of strategic, tactical, and operational decisions. Location of facilities and capacity planning are two of the most addressed decisions. Production, transportation, and inventory planning are the most common tactical decisions addressed in supply chains. Focusing on operational level, sourcing and fuel consumption decisions were commonly made in the studied articles.

A classification of the studied research contributions based on the decisions that they considered, follows:

- Strategic-Tactical-Operational: (56), (3), (27), (50), (58), (7), (59), (28), (22), (48), (1), (4), (15), (60), (67), (49), (51), (57), (45), (14), (47), (54), (21), (29), (72), (10), (66).
- Strategic-Tactical: (68), (42), (25), (13), (8), (44), (20), (23), (37), (70), (32), (62), (52), (5), (18), (11).
- Strategic-Operational: (19), (24), (6), (43), (17), (36), (38).
- *Tactical-Operational:* (55), (71), (39), (12), (30), (41).

Recent trends in sustainable supply chain optimization

- Strategic: (40), (69).
- Tactical: (2), (46).

## 3.3 Optimization Methods

This section presents the classification of reviewed articles based on their developed solution methods for the optimization of sustainable supply chains. Initially, Figure 5 provides the distribution of works according to the type of their optimization methods.

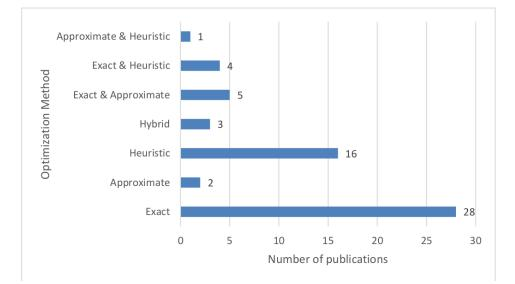


Fig. 5: Distribution of publications based on optimization methods

Exact optimization algorithms and heuristic solution methods are the most common solution approaches regarding the research contributions included in the present review.

The classification of the works based on their solution methods is made as follows:

- *Exact:* (3), (19), (27), (24), (42), (25), (2), (28), (48), (1), (36), (15), (55), (60), (71), (39), (49), (23), (30), (70), (57), (47), (54), (62), (5), (18), (10), (11).
- *Approximate:* (13), (59).
- Heuristic: (58), (7), (20), (51), (40), (37), (12), (45), (14), (32), (52), (21), (29), (38), (72), (69).
- *Hybrid:* (56), (68), (41).
- Exact & Approximate: (50), (8), (43), (17), (4).

- Exact & Heuristic: (6), (46), (22), (67).
- Approximate & Heuristic: (44).

A further classification of the surveyed research works can be performed by focusing on the specific solution methods developed in each contribution. To this end, the following classification is presented:

#### • Exact methods.

- $-\epsilon$  constraint methods: (19), (6), (46), (50), (8), (28), (22), (71), (23), (30), (57), (47), (54), (5), (10).
- Weighted sum methods: (19), (27).
- *Compromise Programming methods:* (59), (60).
- Goal Programming methods: (56), (68), (49), (62), (11).
- Fuzzy Programming methods: (3), (2), (50), (1), (17), (40), (32), (69).

#### • Approximate methods.

- Benders Decomposition method: (59).
- Lagrangian Relaxation method: (8), (44).

## • Heuristic/Metaheuristic methods.

- Genetic Algorithm: (6), (46), (7), (20), (12), (14), (32), (52), (21), (38), (29), (72).
- Simulated Annealing: (21).
- Variable Neighborhood Search: (58).
- Bee Colony Optimization: (29).
- Ant Colony Optimization: (69).
- Particle Swarm Optimization: (72).
- Evolutionary Algorithm: (46), (7).

## **4** Conclusions

This survey provides a systematic literature review on research contributions focused on the optimization of sustainable supply chains, by following a five-step methodology. Based on four recent surveys on the domain of sustainable supply chains, the present survey present significant differences as it is not strictly focused on specific methods, industries, and optimization approaches. Moreover, the present survey provides several classifications of the considered studies according to different criteria, such as sustainability concerns, decision levels, and optimization methods.

According to sustainability concerns, the conducted analysis demonstrates that half of the selected studies focused on the triple bottom line of sustainability. However, several research contributions have studied only the integration between economic and environmental sustainability indicators. Based on the decision levels, the majority of the selected studies focused on the integration of strategic, tactical,

and operational decisions. Finally, exact and heuristic solution approaches are the most commonly developed optimization methods to tackle sustainable supply chain optimization problems.

Future research directions can focus on further integration of societal indicators of sustainability in green supply chains, as an effort to address holistic sustainable supply chain systems. Moreover, it is necessary future research works to adopt further realistic features in their considered optimization problems. For instance, features such as time-windows, working hours, fuel consumption and refueling should be taken under consideration.

# References

- Afkhami, P., Zarrinpoor, N.: Optimization design of a supply chain for jatrophabased biofuel from a sustainable development perspective considering international resources and demand: A case study. Industrial and Engineering Chemistry Research 60(17), 6188–6207 (2021)
- [2] Ahmadini, A.A.H., Modibbo, U.M., Shaikh, A.A., Ali, I.: Multi-objective optimization modelling of sustainable green supply chain in inventory and production management. Alexandria Engineering Journal 60(6), 5129–5146 (2021)
- [3] Ali, S.S., Paksoy, T., Torğul, B., Kaur, R.: Reverse logistics optimization of an industrial air conditioner manufacturing company for designing sustainable supply chain: a fuzzy hybrid multi-criteria decision-making approach. Wireless Networks 26(8), 5759–5782 (2020)
- [4] Alinezhad, M., Mahdavi, I., Hematian, M., Tirkolaee, E.B.: A fuzzy multiobjective optimization model for sustainable closed-loop supply chain network design in food industries. Environment, Development and Sustainability (2021)
- [5] Ascenso, L., d'Amore, F., Carvalho, A., Bezzo, F.: Assessing multiple biomassfeedstock in the optimization of power and fuel supply chains for sustainable mobility. Chemical Engineering Research and Design 131, 127–143 (2018)
- [6] Azani, M., Shaerpour, M., Yazdani, M.A., Aghsami, A., Jolai, F.: A novel scenario-based bi-objective optimization model for sustainable food supply chain during the covid-19: a case study. Process Integration and Optimization for Sustainability 6(1), 139–159 (2022)
- [7] Azizi, E., Javanshir, H., Jafari, D., Ebrahimnejad, S.: Designing a sustainable agile retail supply chain using multi-objective optimization methods (case study: Saipa company). Scientia Iranica 28(5 E), 2933–2947 (2021)
- [8] Baghizadeh, K., Zimon, D., Jum'a, L.: Modeling and optimization sustainable forest supply chain considering discount in transportation system and supplier selection under uncertainty. Forests 12(8) (2021)
- [9] Barbosa-Povoa, A.P., Mota, B., Carvalho, A.: How to design and plan sustainable supply chains through optimization models Pesquisa Operacional 38, 363–388 (2018)

- [10] Budak, A.: Sustainable reverse logistics optimization with triple bottom line approach: An integration of disassembly line balancing. Journal of Cleaner Production 270 (2020)
- [11] Dutta, P., Mishra, A., Khandelwal, S., Katthawala, I.: A multiobjective optimization model for sustainable reverse logistics in indian e-commerce market. Journal of Cleaner Production 249 (2020)
- [12] Ehtesham Rasi, R., Sohanian, M.: A multi-objective optimization model for sustainable supply chain network with using genetic algorithm. Journal of Modelling in Management 16(2), 714–727 (2020)
- [13] Elfarouk, O., Wong, K.Y., Wong, W.P.: Multi-objective optimization for multiechelon, multi-product, stochastic sustainable closed-loop supply chain. Journal of Industrial and Production Engineering **39**(2), 109–127 (2022)
- [14] Espinoza Pérez, A.T., Narváez Rincón, P.C., Camargo, M., Alfaro Marchant, M.D.: Multiobjective optimization for the design of phase iii biorefinery sustainable supply chain. Journal of Cleaner Production 223, 189–213 (2019)
- [15] Fallah, M., Nozari, H.: Neutrosophic mathematical programming for optimization of multi-objective sustainable biomass supply chain network design. CMES - Computer Modeling in Engineering and Sciences 129(2), 927–951 (2021)
- [16] Faramarzi-Oghani, S., Neghabadi, P.D., Talbi, E.G., Tavakkoli-Moghaddam, R.: Meta-heuristics for sustainable supply chain management: a review. International Journal of Production Research (2022)
- [17] Feitó-Cespón, M., Costa, Y., Pishvaee, M.S., Cespón-Castro, R.: A fuzzy inference based scenario building in two-stage optimization framework for sustainable recycling supply chain redesign. Expert Systems with Applications 165 (2021)
- [18] Gao, J., You, F.: Sustainable design and operations of shale gas supply chains using integrated hybrid life cycle optimization models. Chemical Engineering Transactions 70 (2018)
- [19] Gao, X., Cao, C.: A novel multi-objective scenario-based optimization model for sustainable reverse logistics supply chain network redesign considering facility reconstruction. Journal of Cleaner Production 270 (2020)
- [20] Geng, N., Sun, Y.: Multiobjective optimization of sustainable wco for biodiesel supply chain network design. Discrete Dynamics in Nature and Society 2021 (2021)
- [21] Gholizadeh, H., Goh, M., Fazlollahtabar, H., Mamashli, Z.: Modelling uncertainty in sustainable-green integrated reverse logistics network using metaheuristics optimization. Computers and Industrial Engineering 163 (2022)
- [22] Gholizadeh, H., Jahani, H., Abareshi, A., Goh, M.: Sustainable closed-loop supply chain for dairy industry with robust and heuristic optimization. Computers and Industrial Engineering 157 (2021)
- [23] Gital Durmaz, Y., Bilgen, B.: Multi-objective optimization of sustainable biomass supply chain network design. Applied Energy 272 (2020)

- [24] Golpîra, H., Javanmardan, A.: Robust optimization of sustainable closed-loop supply chain considering carbon emission schemes. Sustainable Production and Consumption 30, 640–656 (2022)
- [25] Guo, Y., Yu, J., Allaoui, H., Choudhary, A.: Lateral collaboration with costsharing in sustainable supply chain optimisation: A combinatorial framework. Transportation Research Part E: Logistics and Transportation Review 157 (2022)
- [26] Gupta, P., Mehlawat, M.K., Aggarwal, U., Khan, A.Z.: An optimization model for a sustainable and socially beneficial four-stage supply chain. Information Sciences 594 (2022)
- [27] Gupta, P., Mehlawat, M.K., Aggarwal, U., Khan, A.Z.: An optimization model for a sustainable and socially beneficial four-stage supply chain. Information Sciences 594, 371–399 (2022)
- [28] Gutierrez-Franco, E., Polo, A., Clavijo-Buritica, N., Rabelo, L.: Multi-objective optimization to support the design of a sustainable supply chain for the generation of biofuels from forest waste. Sustainability 13(14) (2021)
- [29] Hashemi, S.E.: A fuzzy multi-objective optimization model for a sustainable reverse logistics network design of municipal waste-collecting considering the reduction of emissions. Journal of Cleaner Production 318 (2021)
- [30] Huang, E., Zhang, X., Rodriguez, L., Khanna, M., de Jong, S., Ting, K.C., Ying, Y., Lin, T.: Multi-objective optimization for sustainable renewable jet fuel production: A case study of corn stover based supply chain system in midwestern u.s. Renewable and Sustainable Energy Reviews **115** (2019)
- [31] Jayarathna, C., Agdas, D., Dawes, L., Yigitcanlar, T.: Multi-objective optimization for sustainable supply chain and logistics: A review. Sustainability 13 (2021)
- [32] Jin, M., Song, L., Wang, Y., Zeng, Y.: Longitudinal cooperative robust optimization model for sustainable supply chain management. Chaos, Solitons and Fractals 116, 95–105 (2018)
- [33] Karakostas, P., Sifaleras, A., Georgiadis, C.: A general variable neighborhood search-based solution approach for the location-inventory-routing problem with distribution outsourcing. Computers & Chemical Engineering 126, 263–279 (2019)
- [34] Karakostas, P., Sifaleras, A., Georgiadis, C.: Variable neighborhood searchbased solution methods for the pollution location-inventory-routing problem. Optimization Letters 16(1), 211–235 (2022)
- [35] Karakostas, P., Sifaleras, A., Georgiadis, M.: Adaptive variable neighborhood search solution methods for the fleet size and mix pollution location-inventoryrouting problem. Expert Systems with Applications 153 (2020)
- [36] Lei, W., Ke, D., Yan, P., Zhang, J., Li, J.: A note on bi-objective optimization for sustainable supply chain network design in omnichannel. Journal of Manufacturing Technology Management (2021)
- [37] Li, J., Wang, L., Tan, X.: Sustainable design and optimization of coal supply chain network under different carbon emission policies. Journal of Cleaner Production 250 (2020)

- [38] Li, S., Liang, Y., Wang, Z., Zhang, D.: An optimization model of a sustainable city logistics network design based on goal programming. Sustainability 13(13) (2021)
- [39] Lim, C.H., Chua, W.X., Pang, Y.W., How, B.S., Ng, W.P.Q., Teng, S.Y., Leong, W.D., Ngan, S.L., Lam, H.L.: A diverse and sustainable biodiesel supply chain optimisation model based on properties integration. Sustainability 12(20), 1–18 (2020)
- [40] Lin, Y., Guo, C., Tan, Y.: The incentive and coordination strategy of sustainable construction supply chain based on robust optimisation. Journal of Control and Decision 7(2), 126–159 (2020)
- [41] Liu, Y., Chen, Y., Yang, G.: Developing multiobjective equilibrium optimization method for sustainable uncertain supply chain planning problems. IEEE Transactions on Fuzzy Systems 27(5), 1037–1051 (2019)
- [42] Lotfi, R., Kargar, B., Rajabzadeh, M., Hesabi, F., Özceylan, E.: Hybrid fuzzy and data-driven robust optimization for resilience and sustainable health care supply chain with vendor-managed inventory approach. International journal of Fuzzy Systems (2022)
- [43] Lotfi, R., Mehrjerdi, Y.Z., Pishvaee, M.S., Sadeghieh, A., Weber, G.:: A robust optimization model for sustainable and resilient closed-loop supply chain network design considering conditional value at risk. Numerical Algebra, Control and Optimization 11(2), 221–253 (2021)
- [44] Lotfi, R., Sheikhi, Z., Amra, M., AliBakhshi, M., Weber, G..: Robust optimization of risk-aware, resilient and sustainable closed-loop supply chain network design with lagrange relaxation and fix-and-optimize. International Journal of Logistics Research and Applications (2021)
- [45] Manupati, V.K., Jedidah, S.J., Gupta, S., Bhandari, A., Ramkumar, M.: Optimization of a multi-echelon sustainable production-distribution supply chain system with lead time consideration under carbon emission policies. Computers and Industrial Engineering 135, 1312–1323 (2019)
- [46] Mirghaderi, S.D., Modiri, M.: Application of meta-heuristic algorithm for multi-objective optimization of sustainable supply chain uncertainty. Sadhana
  Academy Proceedings in Engineering Sciences 46(1) (2021)
- [47] Mohammadian-Behbahani, Z., Jabbarzadeh, A., Pishvaee, M.S.: A robust optimisation model for sustainable blood supply chain network design under uncertainty. International Journal of Industrial and Systems Engineering 31(4), 475–494 (2019)
- [48] Mohammadnazari, Z., Ghannadpour, S.F.: Sustainable construction supply chain management with the spotlight of inventory optimization under uncertainty. Environment, Development and Sustainability 23(7), 10937–10972 (2021)
- [49] Nayeri, S., Paydar, M.M., Asadi-Gangraj, E., Emami, S.: Multi-objective fuzzy robust optimization approach to sustainable closed-loop supply chain network design. Computers and Industrial Engineering 148 (2020)
- [50] Nili, M., Seyedhosseini, S.M., Jabalameli, M.S., Dehghani, E.: A multiobjective optimization model to sustainable closed-loop solar photovoltaic

supply chain network design: A case study in Iran. Renewable and Sustainable Energy Reviews **150** (2021)

- [51] Pakseresht, M., Shirazi, B., Mahdavi, I., Mahdavi-Amiri, N.: Toward sustainable optimization with stackelberg game between green product family and downstream supply chain. Sustainable Production and Consumption 23, 198– 211 (2020)
- [52] Pourjavad, E., Mayorga, R.V.: Optimization of a sustainable closed loop supply chain network design under uncertainty using multi-objective evolutionary algorithms. Advances in Production Engineering And Management 13(2), 216–228 (2018)
- [53] Qaiser, F., Ahmed, K., Sykora, M., Choudhary, A., Simpson, M.: Decision support systems for sustainable logistics a review and bibliometric analysis. Industrial Management & Data Systems 117, 1376–1388 (2017)
- [54] Rabbani, M., Saravi, N.A., Farrokhi-Asl, H., Lim, S.F.W.T., Tahaei, Z.: Developing a sustainable supply chain optimization model for switchgrass-based bioenergy production: A case study. Journal of Cleaner Production 200, 827– 843 (2018)
- [55] Rajak, S., Vimal, K.E.K., Arumugam, S., Parthiban, J., Sivaraman, S.K., Kandasamy, J., Duque, A.A.: Multi-objective mixed-integer linear optimization model for sustainable closed-loop supply chain network: a case study on remanufacturing steering column. Environment, Development and Sustainability (2021)
- [56] Razavi, N., Gholizadeh, H., Nayeri, S., Ashrafi, T.A.: A robust optimization model of the field hospitals in the sustainable blood supply chain in crisis logistics. Journal of the Operational Research Society 72(12), 2804–2828 (2021)
- [57] Resat, H.G., Unsal, B.: A novel multi-objective optimization approach for sustainable supply chain: A case study in packaging industry. Sustainable Production and Consumption 20, 29–39 (2019)
- [58] Rout, C., Paul, A., Kumar, R.S., Chakraborty, D., Goswami, A.: Integrated optimization of inventory, replenishment and vehicle routing for a sustainable supply chain under carbon emission regulations. Journal of Cleaner Production 316 (2021)
- [59] Sabouhi, F., Jabalameli, M.S., Jabbarzadeh, A.: An optimization approach for sustainable and resilient supply chain design with regional considerations. Computers and Industrial Engineering **159** (2021)
- [60] Sadrnia, A., Sani, A.P., Langarudi, N.R.: Sustainable closed-loop supply chain network optimization for construction machinery recovering. Journal of Industrial and Management Optimization 17(5), 2389–2414 (2021)
- [61] Santos A., C.A.B.P.A., Marques, A., Amorim, P.: Assessment and optimization of sustainable forest wood supply chains – A systematic literature review. Forest Policy and Economics 105, 112–135 (2019)
- [62] Sarkar, B., Omair, M., Choi, S..: A multi-objective optimization of energy, economic, and carbon emission in a production model under sustainable supply chain management. Applied Sciences 8(10) (2018)

- [63] Speranza, M.: Trends in transportation and logistics. European Journal of Operational Research 264, 830–836 (2018)
- [64] Sun, O., Fan, N.A.: A Review on Optimization Methods for Biomass Supply Chain: Models and Algorithms, Sustainable issues, and Challenges and Opportunities. Process Integration and Optimization for Sustainability 4, 202–226 (2020)
- [65] Swan, J., Adriaensen, S., Brownlee, A., Hammond, K., Johnson, C., Kheiri, A., Krawiec, F., Merelo, J., Minku, L., Özcan, E., Pappa, G., García-Sánchez, P., Sörensen, K., Voβ, S., Wagner, M., White, D.: Metaheuristics in the large. European Journal of Operational Research **297**, 393–406 (2022)
- [66] Tavakkoli Moghaddam, S., Javadi, M., Hadji Molana, S.M.: A reverse logistics chain mathematical model for a sustainable production system of perishable goods based on demand optimization. Journal of Industrial Engineering International 15(4), 709–721 (2019)
- [67] Valizadeh, J., Sadeh, E., Amini Sabegh, Z., Hafezalkotob, A.: Robust optimization model for sustainable supply chain for production and distribution of polyethylene pipe. Journal of Modelling in Management 15(4), 1613–1653 (2020)
- [68] Wang, C., Nhieu, N., Tran, K., Wang, Y.: Sustainable integrated fuzzy optimization for multimodal petroleum supply chain design with pipeline system: The case study of vietnam. Axioms 11(2) (2022)
- [69] Wei, H., Li, A., Jia, N.: Research on optimization and design of sustainable urban underground logistics network framework. Sustainability 12(21), 1–22 (2020)
- [70] Yadav, V.S., Tripathi, S., Singh, A.R.: Bi-objective optimization for sustainable supply chain network design in omnichannel. Journal of Manufacturing Technology Management 30(6), 972–986 (2019)
- [71] Zamanian, M.R., Sadeh, E., Amini Sabegh, Z., Ehtesham Rasi, R.: A multiobjective optimization model for the resilience and sustainable supply chain: A case study. International Journal of Supply and Operations Management 7(1), 51–75 (2020)
- [72] Zarbakhshnia, N., Kannan, D., Kiani Mavi, R., Soleimani, H.: A novel sustainable multi-objective optimization model for forward and reverse logistics system under demand uncertainty. Annals of Operations Research 295(2), 843–880 (2020)
- [73] Zhalechian, M., Tavakkoli-Moghaddam, R., Zahiri, B., Mohammadi, M.: Sustainable design of a closed-loop location-routing-inventory supply chain network under mixed uncertainty. Transportation Research Part E: Logistics and Transportation Review 89, 182–214 (2016)